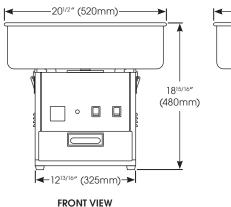


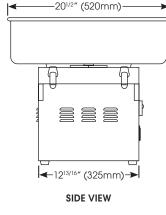


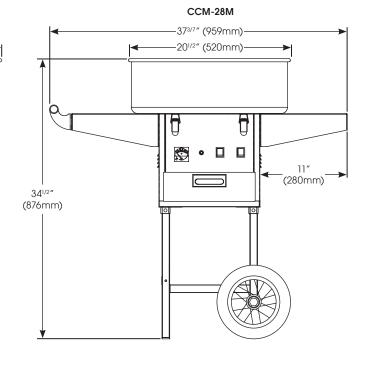
Commercial Cotton Candy Machines Models: CCM-28 (machine only)

CCM-28M (machine & cart)

CCM-28







Specifications

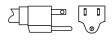
MODEL	DESCRIPTION -	OVERALL DIMENSIONS		VOLTS	HZ	WATTS	AMPS	PLUG	SHIP	
		WIDTH	DEPTH	HEIGHT	VOLIS	ПΖ	WAIIS	AIVIP5	PLUG	WEIGHT
CCM-28	Cotton Candy Machine	20-1/2" (520mm)	20-1/2″ (520mm)	18-15/16" (480mm)	120	60	1080	0	NEMA 5-15P	33 lbs (15 kgs)
CCM-28M	Cotton Candy Machine and Cart	37-3/4" (959mm)	20-1/2″ (520mm)	34-1/2" (876mm)		1060	9 NE	INEIVIA 5-15P	49.6 lbs (22.5 kgs)	

Cord Location

Right side of unit center towards front

Plug Configuration

NEMA 5-15P



Product Specs Commercial ShowTime! Cotton Candy Machines

The ShowTime! CCM-28 & CCM-28M are Commercial Cotton Candy Machines manufactured by Winco®, Lodi, NJ 07644.

Showtime! CCM-28 & CCM-28M commercial cotton candy machines shall be rated at 1080 watts, 120v/60/1. Units shall be equipped with easy to use individual controls for power & heat, with a capacity of 120 cones per hour, low vibration heavy-duty motor, belt drive assembly (with 2 replacement belts), voltage meter, replaceable fuse, sugar scoop, 20-1/2" diameter stainless steel bowl with locking safety clips, and large capacity stainless steel supply drawer. Units have cETLus and ETL sanitation certifications.

The CCM-28M cotton candy machine and cart shall additionally be equipped with a high polished push handle and 13'' spoked wheels with inflatable rubber tires and (2) two side merchandising shelves ($11'' \times 12$ -5/8'') with one side having cone holders.

The optional clear lid (CCM-28C sold separately) provides protection from wind and debris.

The optional floss stabilizer (CCM28-P10 sold separetly) attaches to the rim of the bowl to help prevent cotton candy from escaping the bowl by catching it on the mesh surface.

Warranty consists of one year parts and labor.

Winco®, DWL International Trading, LLC

New Jersey Headquarters: 65 Industrial Road, Lodi, NJ 07644 Tel. 1.888.946.2682 | Fax: 1.888.946.2632 California Distribution Center 14950-14952 Valley View Avenue, La Mirada, CA 90638 Tel. 1.888.946.2652 | Fax: 1.562.926.5678 www.wincous.com | equipsales@wincous.com

Florida Distribution Center 10800 NW 103rd St. Bldg 22, Ste 11, Miami, FL 33178 Tel. 1.786.536.4656

Page 2 of 2

Edge Food Equipment & Rentals

Form No. CCM-Series Spec Sheet 080719

Page: 179

Winco

CCM-28M

SHOWTIME!™ COTTON CANDY MACHINES

It's ShowTime![™]. Attractive, fun graphics and vibrant colors draw in cotton candy profits.

- Simple, easy-to-use controls; makes 120 cones per hour
- Stainless steel 20-1/2" dia bowl locks securely onto base
- Large capacity built-in stainless steel supply drawer
- Spinner head holds 4oz of sugar and releases floss vertically, which prevents clogging
- Low vibration 1.5hp heavy-duty belt drive motor and two (2) replacement belts
- Easy access to voltage meter and fuse for use with generators and power supplies

SHOWTIME!™ COTTON CANDY MACHINE

OVERALL DIMENSIONS L" X D" X H" (mm)		POWE	2	PLUG	SHIP WEIGHT
20½ x 20½	2 x 18 ¹⁵ /16 (520 x 520 x 480)	110V~60Hz, 10	80W, 9A	NEMA 5-15P	33 lbs (15 kgs)
ITÉM / /	DESCRIPTION	UOM	CASE		
CCM-28	Cotton Candy Machir	ne Set	1		

Includes floss sugar scooper

SHOWTIME!™ COTTON CANDY MACHINE WITH CART

- High polished push handle and spoked wheels
- 13" inflatable rubber tires for easy transport
- Two (2) side shelves for merchandising product (each shelf measures $11" \times 12-5/8"$; one side with handle and other with slots to hold cones

OVERALL DIMENSIONS L" X D" X H" (mm)	POWER	PLUG	SHIP WEIGHT
37¾ x 20½ x 34½ (959 x 520 x 876)	110V~60Hz, 1080W, 9A	NEMA 5-15P	49.6 lbs (22.5 kgs)

ITEM DESCRIPTION UOM CASE CCM-28M Cotton Candy Machine Set 1 with Cart

SHOWTIME!™ COTTON CANDY MACHINE ACCESSORIES

 Optional clear cover (sold separately) provides protection from wind and debris

ITEM	DESCRIPTION	UOM	CASE
CCM-28C	Clear Plastic Dome Cover 21"L x 21"W x 14"H	Each	1/5
CCM28-P3	Replacement Belt	Each	1
CCM28-P5	Sugar Spoon	Each	1

COTTON CANDY MACHINE FLOSS STABILIZER

 Optional floss stabilizer (sold separately) helps to catch floss on the mesh surface

ITEM	DESCRIPTION	UOM	CASE
CCM28-P10	Floss Stabilizer	Each	1

ULTRA-BRIGHT "COTTON CANDY" LED SIGN

ITEM	DESCRIPTION	UOM	CASE
92005	Ultra-Brite Sign - Cotton Candy 12"W x 1-1/4"D x 21"H	Each	1



Item #139



CCM28-P10 Shown in CCM-28M





92005

www.wincous.com Edge stocking equipment





